CHIMIA 48 (1994) Nr. 9 (September)

of this efficiency, we decided to investi-

gate the allylation reaction of several rad-

icals with the 2-silylated allystannane 2 and to compare the allylation rates with the non-substituted and the 2-methyl-substituted allylstannanes 3 and 4, respective-

ly (Scheme 1). Moreover, we also report some typical and synthetically useful one-

Chimia 48 (1994) 366–369 © Neue Schweizerische Chemische Gesellschaft ISSN 0009–4293

Tributyl[2-(trimethylsilyl)prop-2-enyl]stannane: A Highly Efficient Reagent for the Allylation of Radicals

Philippe Renaud*, Michèle Gerster, and Marco Ribezzo

Abstract. Allylation rates of radicals with tributyl[2-(trimethylsilyl)prop-2-enyl]stannane (2) have been compared with the ones of the (prop-2-enyl)stannane (3) and [2-(methyl)-prop-2-enyl]stannane (4). The Me₃Si substituent showed a rate-accelerating effect (4.2:1 to 6.5:1) relative to the H-atom and the Me group for nucleophilic radicals. With electrophilic radicals, the Me group has a better rate accelerating effect than the Me₃Si group. All these results can be understood by postulating a partially polarized transition state. The 1-substituted vinylsilanes which are produced by radical allylation with 2 have been converted by protiodesilylation and ozonolysis to alkenes and α -hydroxy ketones.

step transformations of the substituted vinylsilanes **5a-e**, which are obtained from the radical allylations with **2**. The substituted allylstannane **2** was prepared according to *Schlosser*'s procedure [5] in 50% yield by metallation of 2-(trimethylsilyl)prop-1-ene with BuLi/*t*-BuOK and subsequent reaction with Bu₃SnCl. This one-pot procedure was found to be faster and more convenient than the ones of *Lee et al.* [3] and *Overman*

than the ones of *Lee et al.* [3] and *Overman* and coworkers [6]. The reactivity of **2** toward radicals was then examined by competition experiments with tributyl-(prop-2-enyl)stannane (**3**) and tributyl[(2methyl)prop-2-enyl]stannane (**4**). In a typical experiment, the radical precursor R-X **1** (0.25 mmol) was irradiated for 12 h in benzene at 10° in the presence of

Allylstannanes have been introduced by Keck et al. [1] for very efficient C-C bond formation via radical additions. The fragmentation mechanism involved in these reactions allows to conduct Sn-radical based chains without using Bu₃SnH. Consequently, unwanted direct reduction of the radical intermediates is suppressed. It was recently shown that the efficiency of these reactions is also due to the fact that allylstannanes are more reactive than simple alkenes toward radicals by at least one order of magnitude [2]. In connection with our work on nucleophilic and electrophilic radicals, we have faced situations where radical additions to (prop-2-enyl)stannane were not efficient because of competing radical processes such as dimerization, disproportionation, and H-atom abstraction from the solvent. This prompted us to search for a more reactive synthetic equivalent of (prop-2-enyl)stannane. Recently, Lee et al. [3] have reported that radical allylation reactions with [2-(trimethylsilyl)prop-2-enyl]triphenylstannane were apparently faster and higher yielding than reactions with the non-substituted (prop-2-enyl)stannane [4]. To find out the origin

**Correspondence*: Prof. P. Renaud Université de Fribourg Institut de Chimie Organique Pérolle CH-1700 Fribourg

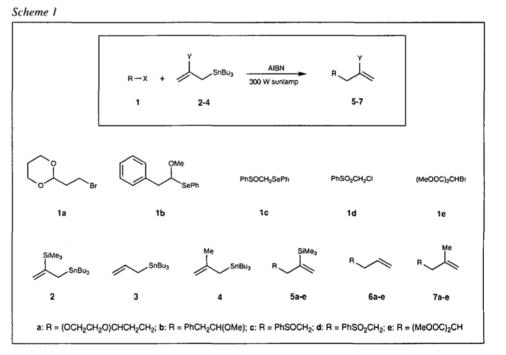


Table. Competition Experiments for the Allylation of 1a-e with the Allylstannanes 2-4 and Allylation Yields with 2

Entry	R–X	5/6ª)	5/7 ^b)	Yield (5) [%] ^c)
1	1a	4.2:1	4.4:1	40
2	1b	5:1	6.5:1	63
3	1c	2.6:1	1.2:1	75
4	1d	3.2:1	1:1.8	63
5	1e	3:1	1:2.5	80

^a) From 1 (0.25 mmol), 2 (1mmol), 3 (1 mmol) and AIBN (10 mg) in benzene (4 ml). ^b) From 1 (0.25 mmol), 2 (1mmol), 4 (1 mmol) and AIBN (10 mg) in benzene (4 ml). ^c) From 1 (5 mmol), 2 (6 mmol) and AIBN in benzene (15 ml).

CHIMIA 48 (1994) Nr. 9 (September)

367

AIBN and an equimolar mixture of 2/3 or 2/4 (1 mmol of each stannane). The product ratio was then determined by ¹H-NMR, and the results are summarized in the Table. With the alkyl radical generated from 1a, the silvlated stannane 2 reacted ca. four times faster than the H- and the Me-substituted (propenyl)stannanes 3 and 4. The MeO-substituted alkyl radical derived from the O,Se acetal 1b showed an even stronger Me₃Si-induced rate enhancement (5b/6b 5:1 and 5b/7b 6.5:1). With the sulfinylated radical 1c, the rate enhancement was less pronounced relative to the (prop-2-envl)stannane 3 (5c/6c 2.6:1). Almost no rate enhancement was observed relative to the methylated reagent 4 (5c/7c 1.2:1). In case of the electrophilic sulfonyl substituted radical 1d, the Me₃Si group had an activating effect relative to H (5d/6d 3.2:1), but the Mesubstituted allylstannane 4 was more effective (5d/7d 1:1.8). A very similar picture was observed with the malonyl radical 1e which reacted faster with 2 than with 3 (5e/6e 3:1), but the reaction with 4 was even faster (5e/7e 1:2.5). We also checked that the rate enhancement led to better yields of isolated products. For example, the allylation of 1b with 2 gave 5b in 63% yield (Entry 2), although the reaction with 3 gave 6b in less than 5% yield [7]. Good yields have also been obtained with electrophilic radicals as illustrated by the conversion of 1d and 1e to 5d and 5e in 63% and 80% yield, respectively (Entries 4 and 5).

Our results are neither properly explained by orbital considerations [8] nor by stabilization of the radical adducts A-C (Fig.) [9]. However, polarization of the transition state offers a satisfactory explanation. The addition of nucleophilic radicals (Entries 1 and 2) causes a polarization of the transition state as indicated in the Figure (D-F). The Me₃Si substitutent stabilizes the partial negative charge in α position (α -effect) for transition state **D**. Such a stabilization is not present in transition states E and F. A similar explanation based on the ability of Si to stabilize adjacent electron-rich centers was proposed to account for the reactivity of α halosilanes during the reduction with Bu₃SnH [10]. With nucleophilic radicals (Entries 4 and 5), the polarization is opposite and a partial positive charge appears at C(2) of the prop-2-envl group (G–I). The results are coherent with the order of carbocation stabilizing effect. Indeed, it has been shown that a Me group (I) is more stabilizing than a Me₃Si group (G), and that a H-atom (H) is less stabilizing [11]. The sulfinylated radical derived from **1**c

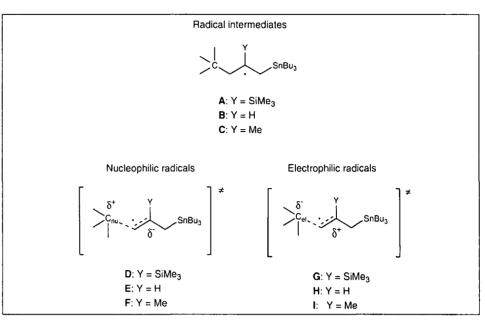
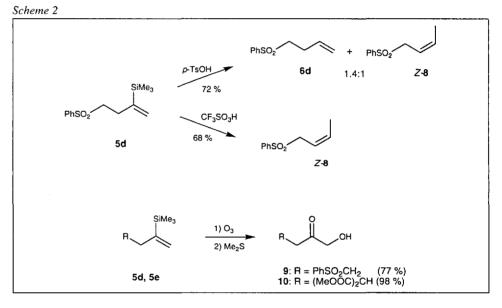


Figure. Radical intermediates (A-C) and polarized transition states (D-I)

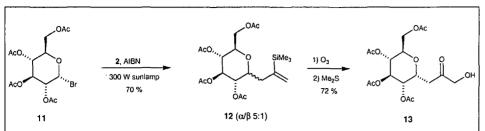


behaves like an ambiphilic radical, and the transition state should not be significantly polarized.

The Me₃Si-substituted olefins produced are very useful building blocks [12]. For instance, they can be converted to alkenyl halides [13], methyl ketones [14], (phenylthio)methyl ketones [15], hydroxymethylketones[16] and alkenes[17]. We have decided to examine the protiodesilylation and the ozonolysis with some of our substrates in order to test the compatibility of these transformations with the other functionalities present in the molecule (Scheme 2). For instance, 5d was protiodesilylated to a 1.4:1 mixture of 6d and (Z)-8 with TsOH in refluxing benzene [17]. By varying the reaction conditions, the formation of the side product (Z)-8 could not be totally avoided. The use of a stronger acid such as triflic acid in CH₂Cl₂ gave exclusively the internal olefin 8 in the (Z)-configuration [18]. Ozonolysis of 5d and 5e according to $B\ddot{u}ch\dot{i}$'s procedure [16] gave the hydroxymethyl ketone 9 and 10 in nearly quantitative vield.

Since we have demonstrated that 2 is a particularly good allylating agent for alkoxy-substituted radicals, we decided to examine the allylation of glucopyranosyl bromide tetraacetate (11; *Scheme 3*) [19]. Irradiation with a 300-W sunlamp of a solution of 11 and 2 in the presence of AIBN yielded 12 in 70% (α/β 5:1). Ozonolysis of 12 (O₃, Me₂S) gave, after chromatography, the diastereoisomerically pure hydroxymethyl ketone 13 in 72% yield. This reaction sequence allows to add three C-atoms containing two oxygenated functionalities and is potentially interesting for chain elongation of carbohydrates [20].

In conclusion, the presence of a Me_3Si group on a C=C bond enhances particularScheme 3



ly well its reactivity toward nucleophilic radicals. This effect, caused by some degree of polarization of the transition state, can probably be used with other types of olefins in order to make them more suitable for radical reactions. Work in that direction is currently underway in our laboratory.

This work was supported by the Swiss National Science Foundation. P.R. thanks also the Stiftung für Stipendien auf dem Gebiete der Chemie for the Alfred Werner stipend. M.G. is very grateful to the Stipendienfonds der Chemischen Industrie Basel for funding. We thank Prof. Jacques Dunoguès (Université Bordeaux I) for stimulating discussions.

Experimental Part

General. THF was freshly distilled from K under N2. CH2Cl2 was distilled from P2O5. Benzene was distilled from CaH2 under N2. For flash column chromatography (FC) and filtration, Merck silica gel 60 (70-230 mesh) was used. TLC were run on Merck silica gel $60 F_{254}$ anal. plates; detection either with UV, iodine or by spraying with a soln. of 25 g of phosphomolybdic acid, 10 g of Ce(SO₄)₂·4 H₂O, 60 ml of conc. H₂SO₄ and 940 ml of H₂O with subsequent heating. M.p. (not corrected) were determined by using a Büchi-Totolli apparatus. Bulb-to-bulb distillations were carried out using a Büchi GKR-50 apparatus; b. p. refer to air bath temp. The following apparatus were used: NMR: Bruker AC-250 FT (1H/250 MHz, 13C/62.9 MHz) and Varian-Gemini (1H/ 200 MHz, ¹³C/50.3 MHz). Unless otherwise indicated, spectra were recorded in CDCl3 and chemical shifts are given in ppm with TMS signal at 0 ppm or CHCl₃ at 7.27 ppm. Elemental analysis: Ilse Beetz, Mikroanalytisches Laboratorium. Irradiations were conducted using a sunlamp Osram Ultra-Vitalux 300 W. Compounds 1a. 1d. 1e. and 11 are commercially available (Fluka). Stannanes 3 and 4 have been prepared according to Keck's procedure [1].

Competition Experiment. A soln. containing the radical precusor 1 (0.25 mmol), AIBN (10 mg), the stannane 2 (403 mg, 1 mmol) and either the stannane 3 (331 mg, 1 mmol) or 4 (345 mg, 1 mmol) in benzene (4 ml) was irradiated at 10° for 12 h with a 300-W sunlamp. The solvent was evaporated and the residue filtered through silica gel (hexane, hexane/AcOEt) to eliminate the tin derivatives. When a halide was used as radical initiator (1a, 1d, and 1e), MeOH (6 ml) was added after the irradiation period followed by KF (300 mg) and the mixture was stirred for 1 h and filtered. The filtrate was evaporated and the solid residue was extracted with CH_2Cl_2 , filtered through cotton, and the filtrate was concentrated before rapid filtration through silica gel as described above. The ratio **5/6** or **5/7** was deduced from ¹H-NMR spectra (olefinic protons) and confirmed by GC (packed column, *SE-54*).

General Procedure I: Radical Allylation with 2. A soln. containing the radical precusor 1 (5 mmol), the stannane 2 (2.42 g, 6 mmol) and AIBN (15 mg) in C_6H_6 (15 ml) was irradiated at 10° with a 300-W sunlamp. Further portions of AIBN (15 mg) were added every 8 h, and the reaction was followed by TLC. Total disappearence of the starting material took between 12 and 36 h. The solvent was then evaporated and the residue purified by FC (hexane, hexane/AcOEt). When an halide was used as radical initiator (1a, 1d, and 1e), MeOH (30 ml) was added after the irradiation period followed by KF (1.5 g), and the mixture was stirred for 1 h and filtered. The filtrate was evaporated and the residue treated as above.

General Procedure 2: Ozonolysis of Vinylsilanes [16]. O₃ was passed through a soln. of the vinylsilane (1 mmol) in 10 ml of CH_2Cl_2 at -78° until persistence of a blue color. The soln. was flushed with N₂ until disappearence of the blue color and dimethyl sulfide (0.3 ml, 4 mmol) was added, and the reaction mixture was allowed to warm up to r.t. Evaporation of the solvent gave the crude hydroxymethyl ketone.

Tributyl[2-(trimethylsilyl)prop-2-enyl]stannane (2) [5]. A soln. of 2-(trimethylsilyl)prop-1ene (10.0 g, 175 mmol) in THF (600 ml) was treated at -- 78° with a 1.6м BuLi soln, in hexane (121 ml, 192 mmol) followed by a 1.56м t-BuOK soln. in THF (112 ml, 175 mmol). The mixture was stirred at -40° for 1.5 h, cooled down to -78° , and transferred via a Teflon cannula (2-3-mm internal diameter) by portion to a soln. of Bu₃SnCl (57.0 g, 175 mmol) in THF (11). After 15 min at 15°, the mixture was poured into brine (21) and extracted 3 x with petroleum ether (41, 21, 11). The combined org. phases were dried (MgSO₄) and the solvent evaporated. The residue was filtered through silica gel (hexane) and distilled under reduced pressure to give 2 (45.9 g, 65%). Colorless liquid. B.p. 130°/10-2 Torr. The purity was checked by GC (SE-54, 200°). ¹H-NMR (250 MHz): 5.36 (td, J = 3.0, 1.5, C=CHH); 5.08 $(d, J = 3.0, C=CHH); 1.90 (d, J = 1.5, CH_2-C=C);$ 1.65-1.30 (m, 12 H); 1.05-0.65 (m, 15 H); 0.08 (s, MeSi). Anal. calc. for C₁₈H₄₀SiSn (403.29): C 53.61, H 10.00; found: C 53.70, H 9.97.

Methyl 2-Phenyl-l-(phenylselenenyl)ethyl Ether(1b). Diphenyl diselenide(1.56g, 5.0mmol) in toluene (5 ml) was added to a 1M soln. of DIBAL-H in hexane (10 ml, 10 mmol). The mixture was stirred at r.t. for 30 min, 2-phenylpropionaldehyde dimethyl acetal (0.83 ml, 5.0 mmol) was added and the mixture heated at 50° for 3 h. The cooled reaction mixture was treated with a 5% NaF soln. (17 ml) and extracted with CH₂Cl₂. Drying (MgSO₄), evaporation of the solvent, and FC (Et₂O/hexane 1:10) of the residue gave 1b (1.10 g, 75%). Yellow liquid. ¹H-NMR (200 MHz): 7.70-7.60 (m, 2 arom. H); 7.40–7.20 (m, 3 arom. H); 5.15 (dd, J = 7.0, 5.9, CH(OMe)(SePh)); 3.50(s,MeO); 3.30(d, J=5.9,CH*H*Ph): 3.29 (*d*, J = 7.0, CH*H*Ph). ¹³C-NMR (50.3 MHz): 138.22; 135.49; 129.27; 128.84; 128.17; 127.60; 126.47; 90.33; 57.28; 44.03. Anal. calc. for C15H16OSe (291.25): C 61.86, H 5.54; found: C 61.55, H 5.46.

Phenyl(phenylselenenyl)methyl Sulfoxide (1c). A 0.6м soln, of LiHMDS (108 ml, 65 mmol) in hexane/THF (1.6:1) was added at -78° to a soln. of methyl phenyl sulfoxide (4.50 g, 32 mmol) in THF (30 ml). After 30 min, a soln. of diphenyl diselenide (10.2 g, 32 mmol) in THF (120 ml) was added over 30 min. The reaction mixture was stirred for 30 min at -78°, allowed to warm to r.t., poured into a 10% NH₄Cl soln, and extraced with Et₃O. The combined org. layers were washed with brine, dried (MgSO₄) and evaporated. FC (AcOEt/hexane 1:4) of the crude material gave 1c (7.84 g, 83%). Pale yellow oil. ¹H-NMR (200 MHz): 7.75-7.15 (m, 10 arom. H); 4.10 (s, CH_2SO). Anal. calc. for $C_{13}H_{12}OSSe$ (295.26): C 52.88, H 4.10; found: C 52.59, H 4.30.

2-*f*4-(*Trimethylsilyl*)*but*-5-*enyl*]-*1*,3-*dioxane* (**5a**). From **1a** (500 mg, 2.56 mmol) and **2** (1.34 g, 3.3 mmol) according to *General Procedure* 1. FC (Et₂O/hexane 1:8) of the crude product gave **5a** (232 mg, 40%). Colorless liquid. ¹H-NMR (200 MHz): 5.55 (*m*, CHH=C); 5.31 (*dm*, *J* = 3.0, CHH=C); 4.50 (*t*, *J* = 4.5, O–CH–O); 4.10 (*dd*, *J* = 11.6, 5.1, 2 H, CHHO); 3.75 (*td*, *J* = 12.5, 1.4, 2 H, CHHO); 2.22–1.90 (*m*, 3 H); 1.70–1.40 (*m*, 4 H); 1.32 (*dm*, *J* = 13, OCH₂CHH). ¹³C-NMR (50.3 MHz): 151.96 (*s*); 124.06 (*t*); 102.35 (*d*); 66.86 (*t*); 35.70 (*t*); 34.99 (*t*); 25.90 (*t*); 23.35 (*t*); -1.48 (*q*). Anal. calc. for C₁₂H₂₄O₂Si (228.40): C 63.10, H 10.59; found: C 63.19, H 10.54.

1-Phenyl-4-(trimethylsilyl)pent-4-en-2-yl Methyl Ether (**5b**). From **1b** (73 mg, 0.25 mmol) and **2** (403 mg, 1.0 mmol) according to *General Procedure 1*. FC (Et₂O/hexane 1:20) of the crude product gave **5b** (40 mg, 63%). ¹H-NMR (200 MHz): 7.35–7.15 (*m*, 5 arom. H); 5.65 (*dt*, *J* = 3.0, 1.4, C=CHH); 5.45 (*ddd*, *J* = 3.0, 1.0, 0.8, C=CHH); 3.50 (*quint.*, *J* = 6–7. CHOMe); 3.30 (*s*, MeO); 2.75 (*d*, *J* = 6.0, PhCH₂); 2.42 (*dddd*, *J* = 14.2, 6.7, 1.3, 1.0, CHH–C=C); 2.23 (*dddd*, *J* = 14.2, 6.1, 1.3, 0.8, CHH–C=C); 0.1 (*s*, MeSi). ¹³C-NMR (50.3 MHz): 149.14; 139.32; 129.41; 128.18; 126.94; 126.00; 81,77; 57.03; 40.72; 40.12; –1.28. Anal. calc. for C₁₅H₂₄OSi (248.44): C 72.52, H 9.74; found: C 72.59, H 9.63.

Phenyl 3-(Trimethylsilyl)but-3-enyl Sulfoxide (5c). From 1c (590 mg, 2.0 mmol) and 2 (1.21 g, 3.0 mmol) according to General Procedure 1. FC (AcOEt/hexane 1:4) of the crude product gave 5c (378 mg, 75%). Colorless liquid. ¹H-NMR (250 MHz): 7.70–7.40 (m, 5 arom. H); 5.58 (m, C=CHH); 5.39 (m, C=CHH); 2.87 (m, CH₂S); 2.65–2.25 (m, CH₂C=C); 0.02 (s, MeSi). Anal. calc. for $C_{13}H_{20}$ OSSi (252.45): C 61.85, H 7.99, S 12.70, Si 11.13; found: C 61.89, H 7.92, S 12.67, Si 11.02.

Phenyl 3-(Trimethylsilyl)but-3-en-1-yl Sulfone (5d). From 1d (381 mg, 2.0 mmol) and 2 (1.0 g, 2.5 mmol) according to General Procedure 1. FC (AcOEt/hexane 1:10) gave 5d (340 mg, 63%). Colorless oil. ¹H-NMR (250 MHz): 7.92 (m, 2 arom. H); 7.70–7.50 (m, 3 arom. H); 5.49 (m, C=CHH); 5.32 (m, C=CHH); 3.13 (m, CH₂S); 2.49 (m, CH₂C=C); 0.02 (s, McSi). Anal. calc. for C₁₃H₂₀O₂SSi (268.45): C 58.16, H 7.51, S 11.94; found: C 58.05, H 7.48, S 11.79.

Dimethyl [2-(Trimethylsilyl)prop-2-en-1yl]propanedioate (**5e**). From **1e** (1.0 g, 4.7 mmol) and **2** (2.5 g, 6.2 mmol) according to General Procedure 1. FC (hexane, AcOEt/hexane 1:10) of the crude product gave **5e** (930 mg, 80%). ¹H-NMR (250 MHz): 5.55 (*m*, C=CH*H*); 5.36 (*m*, C=CHH); 3.72 (*s*, MeOOC); 3.62 (*t*, *J* = 7.5, CHCOO); 2.72 (*dm*, *J* = 7.5, CH₂C=C); 0.10 (*s*, MeSi). Anal. calc. for C₁₁H₂₀O₄SSi (244.36): C 54.07, H 8.25, Si 11.49; found C 54.20, H 7.91, Si 11.63.

Protiodesilylation of 5d. With TsOH. A soln. of 5d (75 mg, 0.28 mmol) and TsOH · H₂O (10 mg) in C_6H_6 (1.5 ml) was heated under reflux for 6 h. The mixture was poured into Et₂O and washed with a 1M NaOH soln. and brine. After drying (MgSO₄), the solvent was evaporated and FC (AcOEt/hexane 1:4) of the crude product gave an unseparable 1.4:1 mixture of 6d and (Z)-8 (40 mg, 72%). With Triflic Acid (TfOH). A soln. of 5d (80 mg, 0.30 mmol) in CH₂Cl₂ (2 ml) was treated with TfOH (90 mg, 0.60 mmol) and the soln. is stirred at r.t. for 6 h. The mixture was then poured into Et2O and washed with a 1M NaOH soln. and brine. After drying (MgSO₄), the solvent was evaporated and FC (AcOEt/hexane 1:4) of the crude product gave (Z)-8 (40 mg, 68%). 6d: ¹H-NMR (200 MHz): 7.95–7.85 (m, 2 arom. H); 7.70-7.5 (*m*, 3 arom. H); 5.70 (*ddt*, J = 17.3, 9.9, $6.5, CH=CH_2$; 5.05(dq, J=22.0, 1.5, CH=CHH); 5.03 (dq, J = 11.2, 1.2, CH=CHH); 3.15 (m, CH₂SO₂); 2.45 (*m*, CH₂CH=CH₂). ¹³C-NMR (50.3 MHz): 139.04; 133.67; 129.22; 128.02; 117.03; 55.34; 26.77. (Z)-8: ¹H-NMR (200 MHz): 7.92-7.82 (m, 2 arom. H); 7.70-7.50 (m, 3 arom. H); 5.81 (dtq, J = 10.6, 1.1, 6.9, MeCH=C); 5.40 $(dtq, J = 10.6, 7.9, 1.1, CH_2CH=C); 4.88 (dm, J =$ 7.9, SO₂CH₂); 1.35 (dm, J = 6.9, Me). ¹³C-NMR (50.3 MHz): 138.43 (s); 136.18 (d); 133.67 (d); 128.85 (d); 128.25 (d); 116.08 (d); 54.62 (t); 12.50 (q). Anal. calc. for C₁₀H₁₂O₂S (196.27): C 61.20, H 6.16; found: C 61.14, H 6.23.

4-Hydroxy-3-oxobutyl Phenyl Sulfone (9). From **5d** (92 mg, 0.34 mmol) according to General Procedure 2. FC (AcOEt/hexane 1:1) gave 9 (60 mg, 77%). White solid. M.p. 106-108°. ¹H-NMR (250 MHz): 7.93 (m, 2 arom. H); 7.8–7.55 (m, 3 arom. H); 4.30 (s, OCH₂CO); 3.49 (t, J = 7, CH₂SO₂); 2.92 (t, J = 7.0, CH₂CO); 3.37 (br., OH). Anal. calc. for C₁₀H₁₂O₄S (228.27): C52.62, H 5.30, S 14.05; found: C 52.64, H 5.29, S 14.01.

Dimethyl 2-(3-Hydroxy-2-oxopropyl)propanedioate (10). From 5e (168 mg, 0.62 mmol) according to General Procedure 2. FC (AcOEt/ hexane 1:1, EtOAc) gave 10 (126 mg, 98%). Colorless oil. ¹H-NMR (250 MHz): 4.32 (d, J = 5.0, OCH₂CO); 3.99 (t, J = 7.0, CHCH₂); 3.76 (s, MeOOC); 3.02 (d, J = 7.0, CHCH₂); 2.97 (t, J = 5.0, OH). Anal. calc. for C₈H₁₂O₆ (204.18): C 47.06, H 5.92; found: C 47.00, H 5.86.

3-(α -and β -D-Glucopyranosyl)-2-(trimethylsilyl)prop-1-ene Tetraacetate (12). From 11 (3.10 g, 7.5 mmol) and 2 (4.03 g, 10 mmol) according to General Procedure 1. FC (AcOEt/hexane 1:4) gave unreacted starting material 11 (1.17 g) and 12 (1.47 g, 70%) as a 5:1 α/β mixture of isomers. Colorless oil. ¹H-NMR (250 MHz): 5.63 (m, C=CHH, α -anomer); 5.60 (m, C=CHH, β -anomer); 5.40 (d, J = 2.0, C=CHH, α -anomer); 5.39 $(d, J = 2.5, C = CHH, \beta$ -anomer); 5.30 $(t, J = 9.0, \beta$ H-C(3), α -anomer); 5.13 (t, J = 9.0, H-C(3), β anomer); 5.01 (dd, $J = 10.0, 6.0, H-C(2), \alpha$ anomer); 4.93 (t, J = 9.0, H-C(4), α -anomer); 4.85 (t, J = 9.0, H–C(4), β -anomer); 4.32 (ddd, J= 11.0, 6.0, 4.0, H–C(1), α -anomer); 4.18 (dd, J = 12.0, 5.5, 1 H, H–C(6), α -anomer); 4.17 (dd, J = 12.0, 5.0, 1 H, H–C(6), β -anomer); 4.02 (dd, J = 12.0, 2.5, 1 H, H–C(6), β -anomer); 4.00 (dd, J = 12.0, 2.5, 1 H, H–C(6), α -anomer); 3.86 (ddd, $J = 9.0, 5.5, 2.5, H-C(5), \alpha$ -anomer); 3.57 (ddd, $J = 10.0, 5.5, 2.5, 1 \text{ H}, \beta$ -anomer); 3.48 (ddd, J =10.0, 8.0, 3.5, 1 H, β -anomer); 2.55 (dd, J = 15.0, 11.0; CHHC=C, α -anomer); 2.37 (dd, J = 15.0, 4.0, CHHC=C, α-anomer); 2.03, 2.02, 2.00, 1.99 (s, CH₃CO, *a*-anomer); 0.05 (s, MeSi, *a*-anomer); 0.04 (s, MeSi, β-anomer). ¹³C-NMR (62.5 MHz, α-isomer): 170.50; 170.01; 169.47; 169.36; 146.81; 127.30; 71.06; 70.25; 70.05; 68.79; 68.51; 62.12; 31.68; 20.59; -1.57. Anal. calc. for C20H32O9Si (444.56): C 54.04, H 7.26, Si 6.32; found: C 54.01, H 7.21, Si 6.25.

1-(α - and β -D-Glucopyranosyl)-3-hydroxypropan-2-one (13). From 12 (442 mg, 1.0 mmol) according to General Procedure 2. FC (AcOEt/ hexane 1:1, AcOEt) gave diastereoisomerically pure 13 (290 mg, 72%). White solid. M.p. 106- 107° . ¹H-NMR (250 MHz): 5.25 (*t*, *J* = 8.0, H-C(3); 5.11 (*dd*, *J* = 8.0, 5.0, H–C(2); 4.95 (*t*, *J* = 8.0, H-C(4)); 4.76 (dt, J = 12.0, 7.0, H-C(1)); 4.33, 4.30 (AB system, $J_{AB} = 12.0$, $COCH_2OH$);4.24 (*dd*, J = 12.0, 6.0, 1 H, H-C(6); 4.10 (dd, J = 12.0, 3.0, H–C(6)); 3.89 (ddd, J = 8.0, 6.0, 3.0, H-C(5); 3.05 (br., OH); 2.83, 2.77 (AB part of an ABX system, $J_{AB} = 12.0$, J_{AX} $=7.0, J_{BX}=7.0, CH_2-C(1)); 2.06, 2.03, 2.03, 2.01$ (4s, MeCO). ¹³C-NMR (62.5 MHz): 206.00; 170.60; 169.89; 169.37; 169.29; 70.53; 69.58; 69.10; 68.79; 68.51; 68.00; 61.79; 36.91; 20.63. Anal. calc. for C17H24O11 (404.37): C 50.50, H 5.98; found: C 50.56, H 6.07.

Received: July 8, 1994

- G. Keck, E.J. Enholm, J.B. Yates, M.R. Wiley, *Tetrahedron* 1985, 41, 4079.
- [2] G.A. Russel, P. Ngoviwatchai, H I. Tashtoush, Organometallics 1988, 7, 696; D.P. Curran, P.A. van Elburg, B. Giese, S. Gilges, Tetrahedron Lett. 1990, 31, 2861.
- [3] E. Lee, S.-G. Yu, C.-U. Hur, S.-M. Yang, *Tetrahedron Lett.* **1988**, 29, 6969.
- [4] Several other 2-substituted allylstannanes have been used for radical allylations: COOR: a) J.E. Baldwin, R.M. Adlington, D.J. Birch, J.A. Craword, J.B. Sweeney, J. Chem. Soc., Chem. Commun. 1986, 1339;
 b) J.E. Baldwin, R.M. Adlington, M.B. Mitchell, J. Robertson, *ibid.* 1990, 1574; c)

B. Giese, T. Linker, *Synthesis* **1992**, 46. CONR₂: see ref. [4a]. CN, Cl: d) J.E. Baldwin, R.M. Adlington, C. Lowe, I.A. O'Neil, G.L. Sanders, *J. Chem. Soc., Chem. Commun.* **1988**, 1030. R₃Sn: e) D.P. Curran, B. W. Yoo, *Tetrahedron Lett.* **1992**, *33*, 6931.

- [5] O. Desponds, M. Schlosser, J. Organomet. Chem. 1991, 409, 93.
- [6] D. Berger, L.E. Overman, P. Renhowe, J. Am. Chem. Soc. 1993, 115, 9305.
- [7] Formation of methyl 2-phenylvinyl methyl ether by disproportionation of the radical intermediate was observed: N.A. Porter, I.J. Rosenstein, *Tetrahedron Lett.* 1994, 34, 7865.
- [8] SOMO-HOMO and SOMO-LUMO interactions and steric effects provide generally an excellent rationalization for the rate of radical additions to olefins: B. Giese, Angew. Chem. Int. Ed. 1983, 22, 753.
- [9] There is no evidence that a Me₃Si substituent stabilizes radicals better than a Me group, see discussion in: a) Y. Apeloig, in 'The Chemistry of Organic Silicon Compounds, Part 1', Eds. S. Patai and Z. Rappoport, Wiley, Chichester, 1989, pp. 57–225; b) R. Walsh, Acc. Chem. Res. 1981, 14, 246.
- [10] J.W. Wilt, F.G. Belmonte, P.A. Zieske, J. Am. Chem. Soc. 1983, 105, 5665.
- [11] a) Y. Apeloig, A. Stanger, J. Am. Chem. Soc. 1985, 107, 2806. See also the discussion in ref. [9a] and: b) A.R. Bassindale, P.G. Tailor, in 'The Chemistry of Organic Silicon Compounds, Part 2', Eds. S. Patai and Z. Rappoport, Wiley, Chichester, 1989, pp. 893–964.
- [12] For reviews, see: I. Fleming, J. Dunoguès, R. Smithers, in 'Organic Reactions', Wiley, New York, 1989, Vol. 37, pp. 57-575; E. W. Colvin in 'Silicon Reagents in Organic Synthesis', Academic Press, London, 1988.
- [13] See literature cited in ref. [12].
- [14] See for instance: a) G. Stork, E. Colvin, J. Am. Chem. Soc. 1971, 93, 2080; b) B.T. Gröbel, D. Seebach, Angew. Chem. Int. Ed. 1974, 13, 83.
- [15] S. Nakatani, J. Yoshida, S. Isoe, *Tetrahedron* **1993**, 49, 2011.
- [16] G. Büchi, H. Wüest, J. Am. Chem. Soc. 1978, 100, 294.
- [17] Protiodesilylation of vinylsilanes with ptoluenesulfinic acid has been reported, however this method was not suitable for 2-Me₃Si-substituted alkenes: G. Büchi, H. Wüest, *Tetrahedron Lett.* **1977**, 4305.
- [18] Treatment of 2-(trimethylsilyl)prop-1-ene with triflic acid produces (*t*-Bu)Me₂OTf: P.F. Hudrlik, A.K. Kulkarni, *Tetrahedron Lett.* 1985, 26, 1389.
- [19] For reactions of glucosyl radicals, see: R. Adlington, J.E. Baldwin, A. Basak, R.P. Kozyrod, J. Chem. Soc., Chem. Commun. 1983, 944; J.P. Praly, Tetrahedron Lett. 1983, 24, 3075; B. Giese, J. Dupuis, *ibid.* 1984, 25, 1349.
- [20] Similar chains differing only in the oxidation state of the C terminus have already been introduced by allylation with [2-(alkoxycarbonyl)prop-2-enyl]tributylstannane, see ref. [4c] and: S. Abel, T. Linker, B. Giese, Synlett 1991, 171.

CHIMIA 48 (1994) Nr. 9 (September)