Chimia 58 (2004) 133–137 © Schweizerische Chemische Gesellschaft ISSN 0009–4293

# α-Fluoro-Benzylphosphonates as Reagents for the Preparation of 1-Fluoro-1-Aryl Alkenes and α-Fluorostilbenes

Thomas Allmendinger<sup>a\*</sup>, Roger Fujimoto<sup>b</sup>, Fabrizio Gasparini<sup>c</sup>, Walter Schilling<sup>d</sup>, and Yoshi Satoh<sup>b</sup>

*Abstract*: The preparation of several fluoro-benzylphosphonates Ar-CHF-PO(OEt)<sub>2</sub> and their Wadsworth-Emmons type olefination with aldehydes and ketones are described affording fluorostyrenes and fluorostilbenes. Some of these compounds are incorporated into target molecules tested as drug candidates.

Keywords: Fluoro-benzylphosphonates · Fluoroolefins · Horner-Wadsworth-Emmons olefination

## Introduction

Ylide-type chemistry is well elaborated in the field of fluorine-organic chemistry and has been comprehensively reviewed recently [1]. For example, the reaction of  $\alpha$ fluoro-benzylphosphonate with benzaldehyde to form fluorostilbene (Scheme 1) was reported as early as 1968 [2] but has reached only limited attention until recently [3].

As part of our studies towards the preparation of fluoroolefins and their application in medicinal chemistry [4], we have also investigated this reaction more closely, varying the structure of the carbonyl compound as well as that of the fluoro benzylphosphonate; this paper summarizes the results.

\*Correspondence: Dr. T. Allmendinger<sup>a</sup>

<sup>a</sup>Chemical and Analytical Development

<sup>b</sup>Novartis Institute for Biomedical Research

<sup>c</sup>Novartis Institute for Biomedical Research

Process Research and Development

Arthritis and Bone Metabolism

New Jersey 07936, USA

Neurosystem Research

<sup>d</sup>F. Hoffmann-La Roche Ltd. Pharmaceuticals Division Preclinical Research, PRBD-M

One Health Plaza, East Hanover

E-Mail: thomas.allmendinger@pharma.novartis.com

Tel.: + 41 61 3247700

Novartis Pharma AG Lichtstrasse 35

CH-4002 Basel

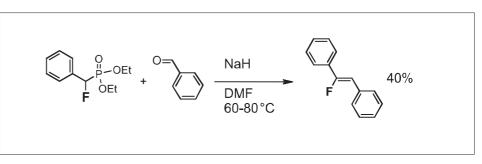
CH-4002 Basel

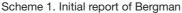
CH-4070 Basel

### Preparation of Fluoro-benzylphosphonates

Several methods have been reported for the preparation of  $\alpha$ -fluoro-benzylphosphonates (Scheme 2, A [5], B [6], C [7]); the most widely applicable and also most simple being the conversion of  $\alpha$ -hydroxy-benzylphosphonates (D) using DAST [8] or similar fluorinating agents [2].

 $\alpha$ -Hydroxy-benzylphosphonates **2** are easily accessible by the base-catalyzed ad-



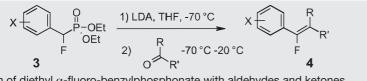


Scheme 2. Preparation of  $\alpha$ -fluoro-benzylphosphonates

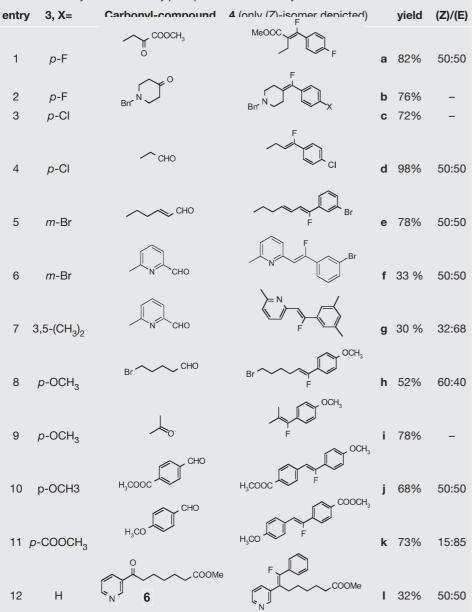
x-Ę	$\frac{1}{1} = 0  \frac{\text{H-PO(OEt)}_2}{\text{cat. NEt}_3}$	x - 2 01	OEt CH	$\begin{array}{c} X-SF_3 \\ \downarrow_2Cl_2 \\ C, 1h \end{array}$	O P−OEt F 3
	Х	т	t	mp 2	Yield 3
а	Н	60 °C	24 h	83 °C	52%
b	p-F	70 °C	16 h	-	59%
С	p-Cl	70 °C	16 h	67 °C	57%
d	<i>m</i> -Br	90 °C	24 h	-	51%
е	<i>p</i> -OMe	40 °C	60 h	121 °C	80%
f	p-COOMe	40 °C	3 h	108 °C	66%
g	3,5-Me <sub>2</sub>	25 °Ca	1 h*	-	91%
aNaOMe catalyzed reaction					

<sup>a</sup>NaOMe catalyzed reaction

Table 2. Preparation of  $\alpha$ -fluoro-styrene derivatives by base-induced Wadsworth-Emmons



reaction of diethyl  $\alpha\mbox{-fluoro-benzylphosphonate}$  with aldehydes and ketones



134 CHIMIA 2004, 58, No. 3

dition of diethylphosphite to aldehydes [9]. Thus mixtures of the aromatic aldehyde, diethylphoshite and triethylamine (molar ratio 1:1:0.1) are stirred without solvent at elevated temperature (Table 1). Upon completion of the reaction, most of the mixtures solidify and may be used directly in the following step. Alternatively, the solid compounds 2 may be isolated by triturating with hexane and recrystallized. For a representative example see [10]. The conversion to the corresponding  $\alpha$ fluoro-benzylphosphonates 3 is simply achieved by treating solutions of 2 in dichloromethane with diethylamino sulfur trifluoride at 0 °C.

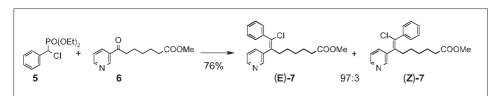
The methoxy-substituted derivative 3e was reported to be not accessible by this route [1][8]. Following the procedures outlined in reference [11] the preparation of diethyl 4-methoxy- $\alpha$ -fluoro-benzylphosphonate 3e proved to be reproducible.

### Wadsworth-Emmons Olefination of Fluorophosphonates

Having a simple way to access a wide variety of  $\alpha$ -fluoro-benzylphosphonates 3, these compounds were used for the preparation of fluoroolefins. In a standard procedure [12], compounds 3 were treated with lithium diisopropylamide (LDA) as a base at low temperature and subsequently reacted with carbonyl compounds (Table 2). Aliphatic and aromatic aldehydes and ketones are equally reactive forming  $\alpha$ -fluorostyrenes and  $\alpha$ -fluorostilbenes 4 in moderate to excellent yields.

In the case of aldehydes and unsymmetrical ketones, mixtures of (E)- and (Z)-isomers are obtained in a ratio usually around 1:1. As Burton has already pointed out for the simple unsubstituted 3a, this ratio is virtually unaffected by the reaction conditions and only slightly altered by solvent or salt additives [3]. Some examples in Table 2 however indicate that the substituent in the phosphonate has an influence on the stereochemical outcome of the reaction. Reacting *p*-methoxy fluorophosphonate 3e with methyl 4-formylbenzoate (entry 10) affords the fluorostilbene 4j in a 1:1 ratio of (E)- and (Z)-isomers. Exchanging the substituents in the starting materials (hence, reaction 3f with p-anisaldehyde, entry 11) has a substantial effect on the stereoselectivity; the corresponding fluorostilbene 4k is obtained predominantly as its (E)-isomer (cisstilbene). Another interesting observation is the selectivity of the reaction of the chlorophosphonate 5 [13] with ketone 6 (Scheme 3) to afford almost exclusively the (E)-chloroolefine 7 in contrast to the corresponding fluoro-phosphonate 3a giving raise to a 1:1 mixture of fluoroolefines 41 (Table 2, entry 12).





Scheme 3. Reaction of chlorophosphonat 5 with ketone 6

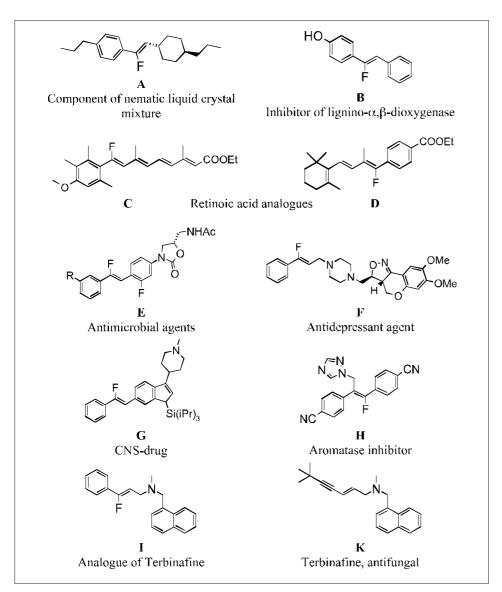
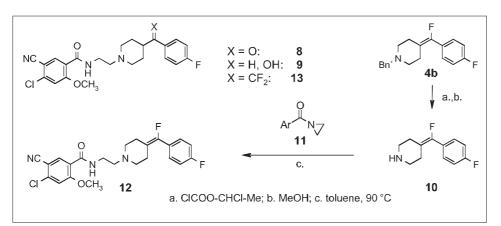


Fig. Applications of fluorostyrenes and fluorostilbenes (references in the text)



Scheme 4. Analogues of dopamine antagonist 8

# **Applications**

Some potential applications have appeared in the literature (Fig.): Fluorostilbene A and related compound are claimed to give nematic liquid crystal mixtures with improved physical properties [14]; α-fluoro-p-hydroxy-stilbene **B** is a potent inhibitor of LSD (ligninostilbene- $\alpha$ ,  $\beta$ -dioxygenase) [15]; fluorinated retinoic acid analogues C and D have been tested as anticancer drugs [5a][6a]; a novel series of antimicrobials E are described by Sciotti et al. (Abbott Laboratories) [16]; substituted isoxazole F and indole G are prepared and tested as antidepressants [17]; stilbene derivative H was tested as aromatase inhibitor and antifungal agent [18]; a screening program for antifungal agents in our company included also fluoroolefine I [19], however the final marketed drug Lamisil<sup>®</sup> contains the alkyne derivative Terbinafine K.

The development of the dopamine antagonist 8 as an antipsychotic agent was discontinued due to its rapid metabolism to the corresponding alcohol 9 (Scheme 4). We therefore were looking for metabolically stable compounds containing groups mimicking the labile carbonyl group: 12, 13. Compound 4b was debenzylated and the amine 10 thus obtained was reacted with the N-aroyl-aziridine 11 affording fluoroolefine analogue 12. It shows only moderate biological activity, similar to that of the difluoromethylene analogue 13.

 $\alpha$ -Fluorinated- $\beta$ -pyridyl-substituted styroles **4f** and **4g** (Table 2), were tested as antagonists of subtype **5** of the metabotropic glutamate receptor and are therefore of potential interest for the treatment of a number of diseases [20].

The acids 14 and 15 prepared from the esters 41 and 7 (Scheme 5) resemble the structural requirements of thrombaxane  $A_2$  synthesis inhibitors (a basic nitrogen in distinct distance to a carboxylic acid) [21] and are therefore strong inhibitors of human platelet aggregation.

During a program to discover  $LTB_{4}$  antagonists as new anti-inflammatory agents, the Eli-Lilly antagonist LY223982 [22] (Scheme 6) was modified. Part of this effort was an attempt to understand the SAR of the *p*-methoxystyrene olefin which seemed to be important for antagonist activity. Unfortunately, introducing a fluorine substituent in  $\alpha$ -position of the styrene moiety (target compound 16) had the opposite effect: the building block 4h turned out to be unstable; dissolved in CDCl<sub>3</sub>, 4h remained unchanged for about 3 days but then decomposed completely and rapidly to form a product lacking the fluoroolefin moiety. Closer examination revealed the formation of the ketone 17 (the analogue 18 was inactive in the biological assay). This phenomenon is easily explained by the presence of a *p*-MeO group which stabilizes a transient carbocation formed by protonation of the fluoroolefin moiety and by the formation of HF inducing the autocatalytic effect. Similar observations have been made by Rolando in an attempt to cleave MOM-protected *p*-hydroxy- $\alpha$ -fluorostilbenes [23].

# Alternatives, Summary, and Outlook

Despite the utility of the Wadsworth-Emmons method described here, modern Stille and Suzuki reactions have been commonly used to generate the fluoroolefins (Scheme 7). These Pd-catalyzed reactions of arylboronic acids or stannanes with fluorinated vinyl bromides or aryl iodides with fluorinated vinylstannanes are stereoselective and have found some applications [15][16][24]. However, the preparation of bromo-fluoro olefins and fluorovinylstannanes in pure (E) or (Z) form are laborious.

A general method is described to prepare fluoroolefins  $Ar^1$ -CF=CH-R<sup>2</sup>: aromatic aldehydes  $Ar^1$ CHO are converted to  $\alpha$ fluoro-benzylphosphonates which are condensed in a Wadsworth-Emmons reaction with aldehydes and ketones (Scheme 8). Aliphatic fluorophosphonates (similarly prepared by base-catalyzed addition of diethyl phosphite to aliphatic aldehydes  $R^1$ CHO followed by OH-F exchange using SF<sub>4</sub>) do not readily undergo the Wadsworth-Emmons olefination reaction. The initial report by Blackburn and Parat [25] was not verified [8]. Realization of this goal however would lead to a general method for introducing fluorine substituents at sp<sup>2</sup> and sp<sup>3</sup>-centers anywhere into a carbon chain, as fluoroolefins can selectively be hydrogenated [26].

Received: December 18, 2003

OCH.

C

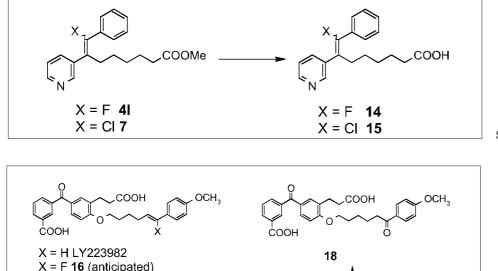
17

- [1] D.J. Burton, Z.-Y- Yang, W. Qiu, *Chem. Rev.* **1996**, *96*, 1641.
- [2] E.D. Bergmann, I. Shahak, J. Appelbaum, Israel J. Chemistry **1968**, 6, 73.
- [3] H.-J. Tsai, K.-W. Lin, T.-H. Ting, D.J. Burton, *Helv. Chim. Acta* **1999**, 82, 2231.
- [4] a) T. Allmendinger, C. Angst, H. Karfunkel, J. Fluorine Chem. 1995, 72, 247–53; b) G. Bold, T. Allmendinger, P.

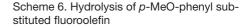
136

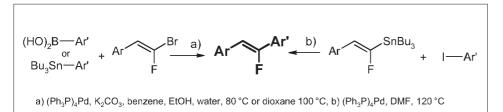
Herold, L. Moesch, H.P. Schaer, R.O. Duthaler, *Helv. Chim. Acta* 1992, 75, 865–82; c) T. Allmendinger, *Tetrahedron* 1991, 47, 4905–14; d) T. Allmendinger, E. Felder, E. Hungerbuehler, ACS Symp. Ser. 1991, 456, 186–95; e) T. Allmendinger, P. Furet, E. Hungerbuehler, *Tetrahedron Lett.* 1990, 31, 7297–300; f) T. Allmendinger, E. Felder, E. Hungerbuehler, *Tetrahedron Lett.* 1990, 31, 7301–4; g) J.T. Welch, T. Allmendinger, *Methods Mol. Med.* 1999, 23 (Peptidomimetics Protocols), 357–384.

- [5] a) I. Dawson, R. Chan, P.D. Hobbes, W. Chao, L.J. Schiff, *J. Med. Chem.* **1983**, *26*, 1282; b) M. Klaus, P. Loeliger, P. Mohr, E. Weiss, DE 37 15955 A1, 26.11.**1987**.
- [6] a) B.A. Pawson, K.-K. Chan, J. DeNoble, R.-J.L. Han, V. Piermattie, A. Specian, S. Srisethnil, *J. Med. Chem.* **1979**, *22*, 1059; b) B. Iorga, F. Eymery, P. Savignac, *Tetrahedron Lett.* **1998**, *39*, 3693.
- [7] X. Zhang, W. Qiu, D.J. Burton, *Tetrahe*dron Lett. **1999**, 40, 2681.
- [8] G.M. Blackburn, M.J. Parratt, J. Chem. Soc., Perkin Trans. I 1986, 1425.[9]
  a) K. Sasse, in 'Houben-Weyl, Methoden der organischen Chemie', Bd. XII/1, G. Thieme Verlag, Stuttgart 1963, p. 475ff; b)
  E.K. Fields, US-patent 2,579,810, 1949;



Scheme 5. TxA<sub>2</sub> synthesis inhibitors





Br

OCH,

4h

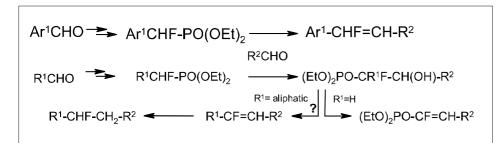
CDCl<sub>2</sub>

or neat

 $(H_2O)$ 

Scheme 7. 'Modern' Stille and Suzuki reactions to prepare fluorostilbenes





Scheme 8. Reaction of aromatic and aliphatic fluorophosphonates with aldehydes

c) A.R. Sardarian, B. Kaboudin, *Synthetic Comm.* **1997**, *27*, 543.

- [10] Diethyl  $\alpha$ -hydroxy-4-methoxy-benzylphosphonate (2e), typical procedure: A mixture of 13.6 g (0.1 mol) of freshly distilled p-anisaldehyde, 14.5 g (0.105 mol) of diethylphosphite and 0.4 g (4 mmol) of triethylamine is heated with stirring at 40 °C for 67 h to obtain 2e in quantitative yield as a solid which can be used without further purification. Mp. (from ethyl acetate) 121–123 °C. IR (CH<sub>2</sub>Cl<sub>2</sub>, cm<sup>-1</sup>): 3373, 3279 (OH), 2985, 1612, 1513, 1239, 1174, 1032, 971. <sup>1</sup>H-NMR (CDCl<sub>3</sub>, 200 MHz, J [Hz]): 1.20, 1.27 (2t, J = 7 each, 3H, 3H, diastereotopic P-O-C-CH<sub>3</sub>); 3.80 (s, OCH<sub>3</sub>); 3.9–4.1 (m, 4H, OCH<sub>2</sub>); 4.32\*  $(dd, {}^{3}J_{\text{HP}} = 9, {}^{3}J_{\text{HH}} = 5, \text{OH}); 4.94 (dd, {}^{2}J_{\text{HP}} = 10, {}^{3}J_{\text{HH}} = 5, \text{O-CH-P}); 6.88 (d, J = 8, aryl-H-C(3), H-C(5)); 7.41 (dd, J = 8, {}^{3}$  ${}^{4}J_{\text{HP}} = 2$ , aryl-H-C-(2), H-C(6)). \*OH-signal does not appear always split; if not, the signal at 4.94 is a doublet (J = 10) only.
- [11] Diethyl  $\alpha$ -fluoro-4-methoxy-benzylphosphonate (3e), typical procedure: To the soln. of 2e (22 g, 80 mmol) in 120 ml of dichloromethane is added (at -5 to 0 °C, during 50 min) a soln. of diethylamino sulfurtrifluoride (DAST, 14.5 g, 90 mmol) in 15 ml of dichloromethane. The organic solution is stirred for 20 min and then washed with water, aq. sodium bicarbonate, and brine. The organic phase is dried over magnesium sulfate and evaporated, the residue is chromatographed on silica (200 g, ethyl acetate) affording 17.7 g (80%) of **3e**. IR (CH<sub>2</sub>Cl<sub>2</sub>, cm<sup>-1</sup>): 2984, 1619, 1515, 1240, 1030. <sup>1</sup>H-NMR (CDCl<sub>2</sub>, 300 MHz, J [Hz]): 1.22, 1.28 (2t, J = 7 each, 3H, 3H, diastereotopic P-O-C-CH<sub>3</sub>); 3.79 (s, OCH<sub>3</sub>); 3.9-4.1 (m, 4H, OCH<sub>2</sub>); 5.57 (*dd*,  ${}^{2}J_{\rm HF} = 44$ ,  ${}^{2}J_{\rm HP} = 7.5$ , P-CH-F); 6.90 (*d*, J = 8, aryl-H-C(3), H-C(5)); 7.40 (d, J = 8, aryl-H-C-(2), H-C(6)).
- [12] Preparation of 6-bromo-1-fluoro-1-(*p*-methoxyphenyl)-1-hexene (4h), typical procedure: a soln. of 3.54 g (35 mmol) of diisopropylamine in 25 ml of anhydrous THF is treated with 15 ml of a 2.5 M soln. of n-butyllithium in hexane at -50 to -60 °C and allowed to warm to 0 °C for 10 min. After cooling again, a soln. of diethyl α-fluoro-*p*-methoxybenzylphosphonate (3e) (9.12 g) in THF (25 ml) is added during 20 min at -70 °C, followed by the addition of a solution of 5-bromovaleral-dehyde in 10 ml of THF. (5-Bromovaler-

aldehyde was prepared by reduction of 5bromovaleronitrile with diisobutylaluminum hydride followed by hydrolysis.) The mixture is stirred for 45 min at -70 °C and allowed to warm to r.t. over night. After adding 20 ml of 2N HCl, the mixture is extracted with a mixture of ethyl acetate and hexane. The organic phase is washed with 2N HCl and aq. sodium bicarbonate, dried over sodium sulfate and evaporated to dryness. The residue (10 g of crude product) is purified by flash chromatography on silica eluting with hexane/ethyl acetate 3:2 affording 4.3 g (52%) of 4h as a 60:40 mixture of (Z)- and (E)-isomers. IR (CH<sub>2</sub>Cl<sub>2</sub>, cm<sup>-1</sup>): 1679 cm<sup>-1</sup> (C=CF); 1610 (ms), 1513 (s), 1179 (s, C-O-C), 1033 (s), 836 (s, p-subst. aromatic C-C). <sup>1</sup>H-NMR (CDCl<sub>3</sub>, 250 MHz, *J* [Hz]); (*Z*)-**4h**: 1.5–1.7 and 1.8–2.0 (2*m*, H-C(4), H-C(5)); 2.30 (qd,  ${}^{3}J_{HH} = 6.5$ ,  ${}^{4}J_{HF} = 1.5$ , CH<sub>2</sub>-C=CF); 3.45 (t, J = 6.5, Br-CH<sub>2</sub>); 3.83 (s, OCH<sub>3</sub>); 5.22 (dt,  ${}^{3}J_{HF} = 31, {}^{3}J_{HH} = 6.3$ , CH=CF); 6.88 and 7.43 (each d, 6.8 Hz, each 2H, C<sub>6</sub>H<sub>4</sub>); (E)-4h: 1.5-1.7 and 1.8-2.0 [each m, each 2H, C(4,5)-H]; 2.22 (q, 6.3 Hz, CH-C=CF); 3.38 (t, 6.3 Hz, CH<sub>2</sub>-Br); 3.85 (s, 3H, OCH<sub>3</sub>); 5.28 (dt,  ${}^{3}J_{\text{HF}} = 18 \text{ Hz}, {}^{3}J_{\text{HH}} = 6, J = 3, \text{CH=CF});$ 6.92 and 7.38 (2*d*, J = 6.8 each, 2 aryl-H each.

- [13] Chlorobenzylphosphonates for the preparation of vinyl chlorides and acetylenes:
  H. Zimmer, K.R. Hickey, R.J. Schumacher, *Chimia* 1974, 28, 656; H. Zimmer, P.J. Berez, O.J. Maltenieks, M.W. Moore, *J. Am. Chem. Soc.* 1965, 87, 2777.
- [14] a) H. Hirschmann, *et.al.*, EP 2001-127805 20011122; b) Y. Fujimoto, Y. Miyamoto, M. Minamii (Sumitomo Chemical Co.) JP 1997-51771 19970306; c) E. Bartmann, R. Hittich, U. Finkenzeller, R. Eidneschink, DE 1992-4205970 19920227.
- [15] S.-Y. Han, H. Inoue, T. Tereda, S. Kamoda, Y. Saburi, K. Sekimata, T. Saito, M. Kobayashi, K. Shinozaki, S. Yoshida, T. Asami, *Bioorg. Med. Chem. Lett.* 2002, *12*, 1139.
- [16] R.J. Sciotti, M. Pliushchev, P.E. Wiedemann, D. Balli, R. Flamm, A.M. Nilius, K. Marsh, D. Stolarik, R. Jolly, R. Ulrich, S.W. Djuric, *Bioorg. Med. Chem. Lett.* 2002, 12, 2121.
- [17] a) Janssen Pharmaceutica Patent WO
   2002-EP1567 20020213; b) Eli Lilly
   Patent WO 99-US14502 19990624.
- [18] a) Merck and Co, patents WO **1992**-US2749 19920406, EP **1992**-303458

19920416, b) Imperial Chemical Industries, UK, EP **1998** 306227 19880707

- [19] A. Stuetz, P. Stuetz, DE **1986**-3631297 19860913
- [20] Novartis-patent WO **1998**-EP4266 19980709.
- [21] a) H. Patscheke, *Blut* 1990, 60, 261; b) F. Dorandeu, *Lyon Pharmaceutique* 1991, 42, 137; c) P.E. Cross, R.P. Dickinson, *Chemistry in Britain* 1991, 27, 911; d) A.T. Bach, J.A. Carlson, P.P. Giannousis, *Synthesis* 1999, 769.
- [22] D.M. Gapinski, B.E. Mallett, L.L. Froehlich, W.R. Jackson, J. Med. Chem. 1990, 33, 2807.
- [23] S. Eddarir, Z. Abdelhadi, C. Rolando, *Tetrahedron Lett.* 2001, 42, 9127.
- [24] a) C. Chen, K. Wilcoxen, Y.-F. Zhu, K.-I. Kim, J.R. McCarthy, *J. Org. Chem.* 1999, 64, 3476; b) C. Chen, K. Wilcoxen, C.Q. Huang, N. Strack, J.R. McCarthy, *J. Fluorine Chem.* 2000, 101, 285.
- [25] G.M. Blackburn, M.J. Parratt, J. Chem. Soc. Chem. Comm. 1983, 886.
- [26] T. Allmendinger, C. Dandois, B. Walliser, *Tetrahedron Lett.* 1991, 32, 2735.