CHIMIA 2007, 61, No. 5

269

Chimia 61 (2007) 269-275 © Schweizerische Chemische Gesellschaft ISSN 0009-4293

The Amino Thiourea-Catalyzed **Asymmetric Nucleophilic Reactions**

Yoshiji Takemoto* and Hideto Miyabe

Abstract: Bifunctional amino thiourea-catalyzed asymmetric additions of several nucleophiles into electrondeficient unsaturated compounds such as nitroolefins, α, β -unsaturated imides, imines, and azodicarboxylates are described. We discovered that bifunctional thioureas bearing a tertiary amino group significantly accelerated several nucleophilic addition reactions of active methylene compounds to electron-deficient double bonds. In these reactions, a strong hydrogen-bonding ability of the thiourea moiety as well as an appropriate Brønsted basicity of the tertiary amine is crucial for high enantioselectivity. This dual activation of both nucleophiles and electrophiles by the bifunctional thiourea expanded the applicability of the thiourea-catalyzed enantioselective reaction. In addition, these organocatalyzed asymmetric reactions were successfully applied to the concise asymmetric synthesis of natural products and medicinal candidates such as epibatidine, baclofen, and CP-99,994.

Keywords: Asymmetry · Catalysis · Imine · Malonate · Nitroolefin · Thiourea

1. Introduction

Urea and thiourea derivatives have been intensively investigated in the area of molecular recognition due to their strong hydrogen-bonding ability. They can be used to recognize carboxylic acids, sulfonic acids, nitrates, and others through multi-hydrogen bonding interaction. On the other hand, since Kelly et al. and Etter et al. reported that urea and thiourea not only recognized organic compounds but also activated them as a general acid catalyst, [1,2] novel urea and thiourea derivatives have been developed for a variety of diastereo- and enantioselective reactions and their versatility as a general acid has been successfully demonstrated by several groups.[3–7] However, the application of these catalysts to asymmetric reactions seems to be somewhat limited, because ureas are weaker acids than metallic Lewis acids. To overcome this problem, we recently designed and prepared a bifunctional thiourea catalyst bearing a tertiary

amino group (Fig. 1). These thioureas were designed based on the mechanism of serine protease, which is known as a hydrolytic enzyme. The dual-activation protocol of electrophile and nucleophile by bifunctional thioureas was generally applicable to a variety of catalytic asymmetric reactions.[8] In this account, we offer a comprehensive overview of our recent studies on bifunctional thiourea-mediated asymmetric nucleophilic reactions.

2. Design of Chiral Bifunctional **Amino Thiourea Catalysts**

Since Curran and co-workers' pioneering work,[4] various types of nucleophilic addition reaction have been shown to be effectively promoted by a catalytic amount of well-designed ureas and thioureas by several research groups.[3] However, there is only limited information on how to design a chiral urea/thiourea catalyst for asymmetric reactions. We prepared a wide range of thioureas bearing a tertiary amino group in expectation of their dual activation^[9] of both electrophiles and nucleophiles to promote several nucleophilic addition reactions. It is assumed that weak tertiary amine bases can coexist with the thiourea moiety in a molecule without deactivating each other.

Based on the results of Schreiner and co-workers' achiral diarylthiourea catalyst 1,^[5] a variety of bifunctional amino thioureas such as 2a-d were designed and synthesized by the replacement of the 3.5-bis(trifluoromethyl)phenyl group of diaryl thiourea 1 by cyclic and acyclic 2-(N,N-dimethylamino)ethane derivatives as a chiral scaffold (Fig. 2). To compare the reactivity and selectivity between thiourea and amide, bifunctional amide 2e was also prepared. Furthermore, we also synthesized thiourea catalysts 4a-c anchored to several polymer supports such as PEG, carboxypolystyrene HL, and TentaGel carboxy resins. Such immobilization facilitates the re-

Fig. 1. Design of bifunctional thioureas bearing an amino group

*Correspondence: Prof. Dr. Y. Takemoto Graduate School of Pharmaceutical Sciences **Kyoto University** Yoshida, Sakvo-ku Kyoto 606-8501 Japan

Tel.: +81 75 753 4528 Fax.: +81 75 753 4569

E-Mail: takemoto@pharm.kyoto-u.ac.jp

covery and reuse of precious catalysts from the reaction mixture by simple filtration. For that purpose, we prepared the amino thiourea 3 introducing a carboxylic acid in the place of the trifluoromethyl group to attach the thiourea to several polymer supports. In a case of the cross-linked polystyrene resin-bound thioureas 4a,b, a carbonchain spacer derived from pentane-1,5-diol was introduced to enhance their catalytic activity (0.79 mmol/g and 0.19 mmol/g loading levels, respectively). On the other hand, a soluble immobilizing catalyst 4c was prepared by directly connecting two amino thiourea moieties to poly(ethylene glycol)(PEG 8000). The purity of the catalyst was determined to be ca. 80% by ¹H NMR analysis.[10]

3. Asymmetric Michael Reaction to a Electron-deficient C=C Double Bond

Ureas and thioureas are good hydrogenbonding donors not only for anions but also neutral compounds. Among such neutral compounds, nitrobenzene derivatives were proved to form eight-membered hydrogenbonding with diarylthiourea by cocrystallization experiments. [2c] We explored the Michael reactions of nitroolefins and α,β -unsaturated imides with several active methylene compounds such as malonates, β -ketoesters, and malononitrile, which would be deprotonated by the tertiary amino group.

3.1. Enantioselective Michael Addition of 1,3-Dicarbonyl Compounds to Nitroolefins

The Michael reaction^[11] of β -nitrostyrene **5** was carried out in toluene with 2 equiv. of diethyl malonate and 10 mol% of

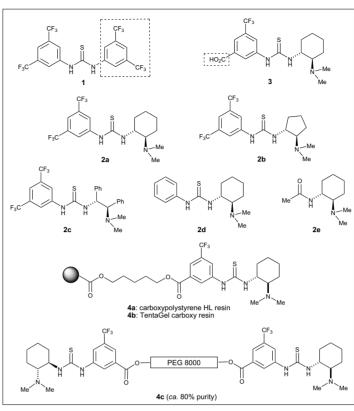


Fig. 2. Bifunctional thioureas **2a-d**, amide **2e**, and polymer-supported thioureas **4a-c**

catalysts **2a**—**e** (Table 1). ^{10a,b} As expected, thiourea **2a** gave the best result in terms of chemical yield and enantioselectivity. These results indicated that both rigidity of the chiral diamine scaffold and cooperative function of two N–H bonds and the tertiary amino group in the catalyst were crucial for the enantioselective Michael reaction (entries 1–5). To survey the potency of immobilized thiourea catalysts for their recovery and reuse, the same reaction was performed in CH₂Cl₂ with polymer-supported thioureas **4a**—**c**. ^[10c] Although the resin-bound

catalysts **4a,b** showed lower catalytic activities as compared to the soluble catalyst **2a**, the Michael reaction with the PEG-bound **4c** afforded the desired product **7** in 71% yield with 86% *ee*. Furthermore, catalyst **4c** was easily recovered by the addition of diethyl ether to the reaction mixture, and reused without further purification to give the same adduct in comparable yield and selectivity (entries 6–9).

Further studies on the Michael addition demonstrated that 1,3-diketone and β -ketoesters as well as α -substituted malonates

Table 1. Thiourea-catalyzed Michael addition to $\beta\text{-nitrostyrene}~\textbf{5}$

Ph No	2a-e or 2	₂ (CO ₂ Et) ₂ 4a-c (10 moles or CH ₂ Cl ₂ ,	ETC	O O O O OEt NO ₂
entry	catalyst	time [h]	yield [%]	ee [%]
1 ^a	2a	24	86	93
2 ^a	2b	48	56	84
3 ^a	2c	48	52	64
4 ^a	2d	48	58	80
5 ^a	2e	24	14	35
6 ^b	4a	72	37	87
7 ^b	4b	72	4	88
8 ^b	4c	72	71	86
9 ^b	4c ^c	72	74	90

^a Reaction was carried out in toluene. ^b Reaction was carried out in CH₂Cl₂. ^c Recovered catalyst **4c** was used.

Scheme 1. Thiourea-catalyzed Michael addition of 1,3-dicarbonyl compounds ${\bf 6}$ to ${\boldsymbol \beta}$ -nitrostyrene ${\bf 5}$

CHIMIA 2007, 61, No. 5

Scheme 2. Reagents and Conditions: (a) MeNO₂, NaOMe, MeOH, rt, 15 h, 90%; (b) MsCl, Et₂N, THF, rt, 1 h, 72%; (c) Diethyl malonate, 2a, toluene, rt, 24 h, 80% (>99% ee after single recrystallization from hexane/AcOEt); (d) NiCl₂·6H₂O, NaBH₄, MeOH, rt, 7.5 h, 94%; (e) NaOH, EtOH, rt, 45 h; then toluene, reflux, 6.5 h, 84%; (f) 6N HCl, reflux, 24 h, 94%.

Scheme 3. Reagents and Conditions: (a) 2a, toluene, 0 °C; KOH, EtOH, 0 °C, 77% (75% ee); (b) Pd(OAc)₂, PPh₃, HCO₂H, Et₃N, THF, rt, 99%; (c) L-Selectride, THF, -78 °C, 71%; (d) NaOMe, tert-BuOH, 71%; (e) NaBH₂CN, AcOH, MeOH, -20 °C, 87% (12A/12B = 9/1); (f) MsCI, Et₃N, DMAP, CH₂CI₂, 0 °C, 91%; (g) Zn, AcOH, THF, rt; CHCl₃, 60 °C, 85%.

could be used as a nucleophile to give the corresponding addition adducts 7 in good yields with 89-94% ee (Scheme 1, 6A-F). It should be noted that the reaction with prochiral nucleophiles such as α-substituted β-ketoesters also occurred in good diastereo- and enantioselective manner, resulting in the construction of contiguous stereogenic centers containing a chiral quaternary carbon (6G-I).

Baclofen is a lipophilic analogue of GABA (y-aminobutylic acid), and it is widely used as an antispastic agent in racemic form. We applied the Michael reaction for the synthesis of (R)-(-)-baclofen as its hydrochloric salt (38% overall yield in six steps from 4-chlorobenzaldehyde) (Scheme 2).

The enantioselective construction of multiple stereogenic centers in a single operation has been the subject of recent research. For this purpose, we planned to develop a tandem Michael addition of γ,δunsaturated **B-ketoesters** to nitroalkenes for the asymmetric synthesis of (-)-epibatidine, a potent nicotinic acetylcholine receptor agonist (Scheme 3).[12] The subsequent treatment of γ , δ -unsaturated β -ketoester 8 and nitroalkene 9 with thiourea 2a and KOH gave rise to 3,4-anti-4,5-syn cycloadduct 11 via Michael adduct 10 with excellent diastereoselectivity, but moderate enantioselectivity. It is worthy to note that this was the first report of successful asymmetric synthesis of three contiguous stereogenic centers by the tandem Michael reaction with nitroalkenes. Consequently, we have succeeded in the total synthesis of (-)-epibatidine in six steps from the Michael adduct 11.

3.2. Enantioselective Michael Reaction to α,β-Unsaturated Imides

Although organocatalysts possessing chiral secondary amines or thioureas have

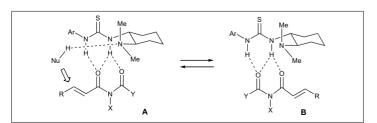


Fig. 3. Hydrogen-bonding interaction between an imide and 2a

Table 2. Michael addition of malononitrile to α,β -unsaturated imides **13**

0 _		CH ₂ (CN) ₂ 14a 2a (10 mol%)		(NC) ₂ HC H O		
Ph	R -	toluene (0.	5 M), rt	Ph	R	
13A-G				15A-G		
su	bstrate [R]	product	time [h]	yield (%)	ee [%]	
13A	N	15 A	48	0	-	
13B	N	15B	96	89	83	
13C	NMe	15C	120	59	81	
13D	N	15D	60	93	87	
13E	N N	15E	140	42	59	
13F	NHCOPh	15F	8	94	84	
13 G	NHCO	15 G	9	97	86	
	13A 13A 13B 13C 13D	13A-G substrate [R] 13A N 13B O 13C N NMe 13D N 13E N 13F NHCOPh	2a (10 m toluene (0.4 substrate [R] product 13A N 15A 13B 0 15B 13C N NMe 15C 13D 0 15D 13E NHCOPh 15F 13G NHCOPh 15F	2a (10 mol%) toluene (0.5 M), rt 13A-G substrate [R] product time [h] 13A N 15A 48 13B 0 15B 96 13C NNMe 15C 120 13D 0 15D 60 13E NHCOPh 15F 8	2a (10 mol%) toluene (0.5 M), rt 13A-G substrate [R] product time [h] yield (%) 13A N 15A 48 0 13B 0 15B 96 89 13C N NMe 15C 120 59 13D 0 15D 60 93 13E 15E 140 42 13F NHCOPh 15F 8 94 13G NHCO 15G 9 97	

proven to be efficient catalysts for the Michael reaction with enones and nitroalkenes, there have been no reports on their application to α,β -unsaturated acid derivatives. Therefore, the development of general and highly enantioselective versions with α,β unsaturated acid derivatives still remains a challenging goal.^[13] We investigated the thiourea-catalyzed asymmetric Michael reaction of 1,3-dicarbonyl compounds to α,β -unsaturated carboxylic acid derivatives based on our previous results with nitroolefins. We expected that an imide moiety could be activated by bifunctional thiourea 2a through double hydrogen-bonding interaction in a similar manner as the nitro group (Fig. 3). Although there would be various types of the hydrogen-bonding interaction between an imide and thiourea 2a (for example A and B), the reaction should take place via the transition state such as A, where a nucleophile, activated by the amino group of 2a, can attack the β -position of the imide.

Indeed, among the α,β -unsaturated acid derivatives 13A-G, N-acyl-2-methoxybenzimide 13G exhibited high reactivity in the Michael addition of malononitrile 14a, that is, the reaction was complete after only 9 h,

272

Table 3. Michael addition of several nucleophiles 14a-c to imides 16

14a: Nu = CH(CN)₂, **14b**: Nu = CH(CN)(CO₂Me), **14c**: Nu = CH₂NO₂ **A**: R = Ph, **B**: R = p-FC₆H₅, **C**: R = p-MeOC₆H₅, **D**: R = Me, **E**: R = TBSO(CH₂)₅

entry	16	14	temp [°C]	time [h]	product	yield [%]	ee [%]
1 ^a	16A	14a	rt	14	17A	95	91
2 ^a	16B	14a	rt	7	17B	99	92
3 ^a	16C	14a	rt	24	17C	92	90
4 ^a	16D	14a	rt	3	17D	96	90
5 ^a	16E	14a	rt	5	17E	95	93
6 ^b	16A	14b	80	52	18A	94	82
7 ^b	16B	14b	80	48	18B	91	85
8 ^b	16D	14b	rt	87	18D	90	92
9 ^b	16E	14b	rt	137	18E	96	92
10 ^b	16A	14c	60	168	19A	56	87
11 ^b	16B	14c	60	168	19B	60	86
12 ^b	16D	14c	rt	135	19D	91	83
13 ^b	16E	14c	rt	256	19E	82	80

 $^{\rm a}$ The reaction was carried out in a 0.1 M solution. $^{\rm b}$ The reaction was carried out in a 0.5 M solution

Fig. 4. Generation of a nitronate anion from nitroalkane with 2a

Table 4. Thiourea-catalyzed aza-Henry reaction

and the desired product **15G** was obtained in 97% yield with 86% *ee* (Table 2, entry 7).^[14] Furthermore, the reaction could be applied to a wide range of substrates **16A–E** bearing various β -substituents and nucleophiles **14a–c** as illustrated in Table 3. When the reaction was carried out in a 0.1 M solution, the enantioselectivity of Michael adducts **17A–E** improved up to 93% *ee* (entries 1–5). It is noteworthy that *ees* of the products **18A–E** and **19A–E** obtained by the reaction with methyl α -cyanoacetate **14b** and nitromethane **14c** remained fairly high (80–92% *ee*) even at elevated temperature (60–80 °C) (entries 6–13).

4. Asymmetric Nucleophilic Addition to Electron-deficient C=N and N=N Double Bonds

At the time that we started the studies on the asymmetric thiourea-catalyzed reactions, there had been several reports concerning enantioselective thiourea-catalyzed nucleophilic addition to imines. [7] However, nucleophiles employed in these reactions are restricted to HCN, dialkyl phosphites, and ketene silyl acetals. To extend the synthetic versatility of the thiourea-catalyzed reactions, we screened several active methylene compounds such as nitroalkanes, malonates, and β -keto esters for the nucleophilic reaction with aldimines and azo compounds.

4.1. Enantioselective Aza-Henry (Nitro-Mannich) Reaction

The aza-Henry reaction, nucleophilic addition of nitroalkanes to imines, is a useful carbon-carbon bond-forming process, because the obtained β-nitroamines can be transformed into valuable compounds such as vicinal diamines and α-amino acids by reduction and Nef reaction of the nitro moiety. Before our report, there had been only two reports concerning the catalytic asymmetric aza-Henry reaction.[15] However, each reaction is limited to a few substrates or moderate enantioselectivity. We envisaged that the desired nitronate anion could be produced from nitroalkane with the bifunctional thiourea via the hydrogenbonding activation by the thiourea moiety and subsequent deprotonation by the neighboring tertiary amino group ($C \rightarrow D$ in Fig. 4). Therefore, the catalyst would promote the asymmetric aza-Henry reaction with a variety of imines.

We initially screened several imines **20a**–**f** that had electron-withdrawing groups in the presence of thiourea **2a** (10 mol%) and nitromethane (10 equiv.) in dichloromethane at room temperature (Table 4).^[16] Among the imines examined, N-Boc imines **20f** gave the best result in terms of chemical yield and enantiomeric excess ((*R*)-**21f**: 76%, 90% *ee*), while the reactions with N-phosphinoylimine **20c** and N-acetylimine **20d** provided the desired products with moderate enantioselectivity (entries

1–6). From the standpoint of the synthetic advantages of N-protecting groups in the following transformation, N-Boc imines would be the best choice as a starting material. It is noteworthy that aza-Henry reaction with N-phosphinoylimine 20c afforded the corresponding antipode adduct (S)-21c under the same reaction conditions as that with 20f.

Further experiments of the reaction revealed that the selectivity (ee) improved by simply decreasing the reaction temperature to -20 °C, giving the β -nitroamine **24A** in 90% yield with 94% ee (Scheme 4). Under the optimal reaction conditions, a wide range of N-Boc imines 22B-F could be applied to this reaction, giving the corresponding adducts 24B-F with high enantioselectivity irrespective of substituents on the phenyl group and aromatic rings of the aldimines. To investigate whether the reaction proceeded in a diastereo- and enantioselective manner, a series of nitroalkanes 23 was reacted with N-Boc imine 22A. As shown in Scheme 4, the corresponding synβ-nitroamines 24 were always obtained as major products with good diastereo- and enantioselectivity (89-99% ee), irrespective of alkyl chain length and functional group of nitroalkanes. Since other N-Boc imines 22B-F could be used as a reacting partner, the scope of the reaction is quite broad with respect to the nitroalkanes and N-Boc imines. To demonstrate the utility of the obtained aza-Henry adducts, we have

ORGANOCATALYSIS 273

CHIMIA 2007. 61. No. 5

Scheme 4. Diastereo- and enantioselective aza-Henry reaction of N-Boc imines 22 and nitroalkanes 23

Scheme 5. Asymmetric synthesis of (-)-CP-99,994

Table 5. Reaction of β -ketoester **28A** with N-Boc imine **20f** catalyzed by **2a**

2a						
Ph 20	+ + f 2	CO ₂ Me cat	alyst (10 mol%) CH ₂ Cl ₂ , rt		NHBoc Ph O ₂ Me	
entry	catalyst	time [h]	yield [%]	dr	ee [%]	
1	none	48	67	68:32		
2	Et ₃ N	8	93	60:40		
3	ⁱ Pr ₂ NEt	8	87	60:40		
4	DBU	8	86	66:34		
5	2a	9	98	91:9	82 ^b	
6 ^a	2a	72	89	92:8	88 ^b	
^a The reaction was carried at –20 °C. ^b ee is for major isomer.						

achieved a six-step synthesis of chiral (–)-CP-99,994 from N-Boc imine **20f** and nitroalkane **25** in 48% yield (Scheme 5).^[16b]

4.2. Enantioselective Mannich Reaction of 1,3-Dicarbonyl Compounds.

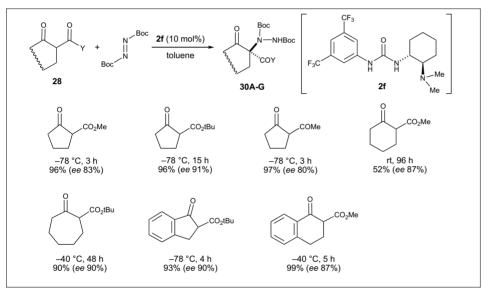
In recent years, the enantioselective direct Mannich reaction has attracted much attention in approaches toward chiral βamino acid derivatives.[17] The asymmetric Mannich reaction with a symmetric C-nucleophile such as a dialkyl malonate has been widely investigated. In contrast, the reaction with an unsymmetrical nucleophile allows the generation of two stereogenic centers in a single carbon-carbon bond-forming process; thus, the control of both enantio- and diastereoselectivities is a challenging task. Cinchona alkaloids bearing the thiourea moiety were recently shown to be effective catalysts for the direct Mannich reaction by Deng's and Dixon's groups independently.[18] We became interested in possibility of simple thiourea 2a in direct Mannich reactions with unsymmetrical prochiral nucleophiles.

We first tried the Mannich reaction of N-Boc-imine 20f with cyclic 1,3-dicarbonyl compound 28A in the presence of several catalysts (Table 5). Although the reaction proceeded slowly even in the absence of catalyst, addition of organic bases such as Et₂N, (i-Pr)₂NEt and DBU (10 mol%) promoted the reaction, giving the desired products in good yield, but with moderate diastereoselectivities (entries 1–4). In contrast, thiourea 2a worked well as an effective catalyst for the control of both enantio- and diastereoselectivities (entry 5). The stereoselective construction of quaternary carbon center was achieved with 10 mol% of thiourea 2a at -20 °C, furnishing a 92:8 diastereomeric mixture of the desired adducts 29A in 89% yield with 88% ee (entry 6).

The scope of enantio- and diastereoselective reaction catalyzed by thiourea 2a was next investigated under the optimized conditions (Scheme 6). As expected, the reactions of several N-Boc imines with diethyl malonate took place with high enantioselectivity to give the corresponding products 29 with no other adducts. On the other hand, only a modest enantioselectivity of 29B was observed in the reaction with prochiral six-membered βketoester 28B, although diastereoselectivity still remained high. The seven-membered ketoester 28C also produced adduct 29C with an excellent enantioselectivity. The diastereoselectivity was shown to be dependent on the structure of nucleophiles. The use of five-membered 1,3-diketone 28E bearing a 1-oxoethyl group led to decreased diastereoselectivity, but high degree of enantiocontrol was maintained.[19]

CHIMIA 2007, 61, No. 5

Scheme 6. Thiourea-catalyzed Mannich reaction with N-Boc imines



Scheme 7. Urea-catalyzed hydrazination of 1,3-dicarbonyl compounds

4.3. Enantioselective Hydrazination of β -Ketoesters

From the viewpoint of development of neuroactive glutamate analogues, cyclic α -quaternary α -amino acids have attracted great attention. The highly enantioselective synthesis of the α,α -disubstituted α -amino acids involves chiral Lewis acid-catalyzed amination of β -ketoesters and organocatalytic amination of α -cyanoesters as reported by the groups of Jørgensen and Deng. [20] In these reactions, high enantioselectivity was observed, but only acyclic substrates were examined. In contrast, to the best of our knowledge, the use of cyclic β -ketoesters has met with limited success in organocatalytic α -hydrazination. [21]

We applied the bifunctional thiourea 2a for the α -amination of cyclic β -ketoesters with azodicarboxylate, based on Pihko and Pohjakallio's finding^[21a] that the reaction proceeded without catalysts in protic solvents such as EtOH as well as the structural

resemblance of di-tert-butyl azodicarboxylate with N-Boc imine. The hydrazination of β-ketoesters 28 was carried out with ditert-butyl azodicarboxylate in the presence of thiourea 2a or urea 2f (Scheme 7).[22] The urea 2f was preferred for this reaction due to the instability of thiourea 2a under the reaction conditions. Among solvents examined, toluene and ether were superior solvents compared with dichloromethane and THF in terms of the stereoselectivity. A series of 1,3-dicarbonyl compounds 28 was reacted with azodicarboxylate at the appropriate temperature, giving the corresponding addition products 30A-G in high yield with 80-91% ee.

5. Conclusion and Outlook

We have prepared a variety of novel bifunctional organocatalysts which possess a thiourea moiety and an amino group. The structure-activity relationship of these catalysts revealed that thiourea 2a was the best catalyst for 1,4- and 1,2-additions of various nucleophiles such as malonates. β-ketoesters, 1,3-diketones, nitroalkanes, malononitrile, and α-cyanoacetate into nitroolefins, N-Boc aldimines, α,β-unsaturated imides, and azodicarboxylate. In these reactions, the double hydrogenbonding activation of electrophiles bearing nitro, imide, and carbamate groups by the thiourea moiety and simultaneous deprotonation of the nucleophiles by the dimethylamino group of bifunctional thiourea 2a were proved to play a crucial role for enhancing both reaction rate and enantioselectivity.

From the standpoint of sustainable chemistry, these organocatalyst-mediated reactions would be desirable tools for preparing organic compounds and, therefore, more sophisticated multi-functional organocatalysts should be created for the development of new methodologies for multi-component and tandem reactions.

Received: March 22, 2007

- [1] a) T. R. Kelly, M. K. Kim, J. Am. Chem. Soc. 1994, 116, 7072; b) F. P. Schmidtchen, M. Berger, Chem. Rev. 1997, 97, 1609; c)
 B. R. Linton, M. S. Goodman, A. D. Hamilton, Chem. Eur. J. 2000, 6, 2449; d) L. J. Prins, D. N. Reinhoudt, P. Timmerman, Angew. Chem., Int. Ed. 2001, 40, 2382.
- [2] a) T. R. Kelly, P. Meghani, V. S. Ekkundi, *Tetrahedron Lett.* 1990, 31, 3381; b) M. C. Etter, *Acc. Chem. Res.* 1990, 23, 120; c) M. C. Etter, Z. Urbañczyk-Lipkowska, M. Zia-Ebrahimi, T. W. Panunto, *J. Am. Chem. Soc.* 1990, 112, 8415.
- [3] For reviews on urea and thiourea catalysis, see; a) P. R. Schreiner, Chem. Soc. Rev. 2003, 32, 289; b) P. M. Pihko, Angew. Chem., Int. Ed. 2004, 43, 2062; c) Y. Takemoto, Org. Biomol. Chem. 2005, 3, 4299; d) M. S. Taylor, E. N. Jacobsen, Angew. Chem., Int. Ed. 2006, 45, 1520; e) S. J. Connon, Chem. Eur. J. 2006, 12, 5418; f) T. Akiyama, J. Itoh, K. Fuchibe, Adv. Synth. Catal. 2006, 348, 999.
- [4] a) D. P. Curran, L. H. Kuo, J. Org. Chem.
 1994, 59, 3259; b) D. P. Curran, L. H. Kuo, Tetrahedron Lett. 1995, 36, 6647; c)
 C. S. Wilcox, E. Kim, D. Romano, L. H. Kuo, A. L. Burt, D. P. Curran, Tetrahedron 1995, 51, 621.
- [5] a) P. R. Schreiner, A. Wittkopp, Org. Lett. 2002, 4, 217; b) A. Wittkopp, P. R. Schreiner, Chem. Eur. J. 2003, 9, 407; c) C. M. Kleiner, P. R. Schreiner, Chem. Commun. 2006, 4315
- [6] a) T. Okino, Y. Hoashi, Y. Takemoto, Tetrahedron Lett. 2003, 44, 2817; b) D. Menche, J. Hassfeld, J. Li, G. Menche, A. Ritter, S. Rudolph, Org. Lett. 2006, 8, 741; c) A. E. Mattson, A. M. Zuhl, T. E. Reynolds, K. A. Scheidt, J. Am. Chem. Soc.

- **2006**, *128*, 4932; d) S. C. Pan, J. Zhou, B. List, *Synlett* **2006**, 3275.
- a) M. S. Sigman, E. N. Jacobsen, J. Am. Chem. Soc. 1998, 120, 4901; b) M. S. Sigman, P. Vachal, E. N. Jacobsen, Angew. Chem., Int. Ed. 2000, 39, 1279; c) P.; Vachal, E. N. Jacobsen, J. Am. Chem. Soc. 2002, 124, 10012; d) A. G. Wenzel, E. N. Jacobsen, J. Am. Chem. Soc. 2002, 124, 12964; e) G. D. Joly, E. N. Jacobsen, J. Am. Chem. Soc. 2004, 126, 4102; f) M. S. Taylor, E. N. Jacobsen, J. Am. Chem. Soc. 2004, 126, 10558; g) T. P. Yoon, E. N. Jacobsen, Angew. Chem., Int. Ed. 2005, 44, 466; h) M. S. Taylor, N. Tokunaga, E. N. Jacobsen, Angew. Chem., Int. Ed. 2005, 44, 6700; i) D. E. Fuerst, E. N. Jacobsen, J. Am. Chem. Soc. 2005, 127, 8964; j) I. T. Raheem, E. N. Jacobsen, Adv. Synth. Catal. 2005, 347, 1701; k) H. Huang, E. N. Jacobsen, J. Am. Chem. Soc. 2006, 128, 7170.
- [8] a) D. J. Maher, S. J. Connon, Tetrahedron Lett. 2004, 45, 1301; b) Y. Sohtome, A. Tanatani, Y, Hashimoto, K. Nagasawa, Tetrahedron Lett. 2004, 45, 5589; c) B.-J. Li, L. Jiang, M. Liu, Y.-C. Chen, L.-S. Ding, Y. Wu, Synlett 2005, 603; d) A. Berkessel, F. Cleemann, S. Mukherjee, T. N. Müller, J. Lex, Angew. Chem., Int. Ed. 2005, 44, 807; e) B. Vakulya, S. Varga, A. Csámpai, T. Soós, Org. Lett. 2005, 7, 1967; f) S. H. McCooey, S. J. Connon, Angew. Chem., Int. Ed. 2005, 44, 6367; g) R. P. Herrera, V. Sgarzani, L. Bernardi, A. Ricci, Angew. Chem., Int. Ed. 2005, 44, 6576; h) J. Wang, H. Li, X. Yu, L. Zu, W. Wang, Org. Lett. 2005, 7, 4293; i) J. Wang, H. Li, W. Duan, L. Zu, W. Wang, Org. Lett. 2005, 7, 4713; j) A. Berkessel, F. Cleemann, S. Mukherjee, Angew. Chem., Int. Ed. 2005, 44, 7466; k) J. Ye, D. J. Dixon, P. S. Hynes, *Chem. Commun.* **2005**, 4481; 1) S. B. Tsogoeva, D. A. Yalalov, M. J. Hateley, C. Weckbecker, K. Huthmacher, Eur. J. Org. Chem. 2005, 4995; m) Y. Sohtome, Y. Hashimoto, K. Nagasawa, Adv. Synth. Catal. 2005, 347, 1643; n) T. Marcelli, R. N. S. van der Haas, J. H. van Maarseveen, H. Hiemstra, Angew. Chem., Int. Ed. 2006, 45, 929; o) D. J. Dixon, R. D. Richardson, Synlett 2006, 81; p) A. Berkessel, K. Roland, J. M. Neudörfl, Org. Lett. 2006, 8, 4195; q) J. Wang, H. Li, L. Zu, W. Jiang, H. Xie, W. Duan, W. Wang, J. Am. Chem. Soc. 2006, 128, 12652.
- [9] a) M. Kitamura, S. Suga, K. Kawai, R. Noyori, J. Am. Chem. Soc. 1986, 108, 6071;
 b) E. J. Corey, R. K. Bakshi, S. Shibata, J. Am. Chem. Soc. 1987, 109, 5551;
 c) M. Shibasaki, H. Sasai, T. Arai, Angew. Chem., Int. Ed. 1997, 36, 1236;
 d) H. Gröger, Chem. Eur. J. 2001, 7, 5246;
 e) J. Ma, D. Cahard, Angew. Chem., Int. Ed. 2004, 43, 4566.
- [10] a) T. Okino, Y. Hoashi, Y. Takemoto, J. Am. Chem. Soc. 2003, 125, 12672; b) T. Okino, Y. Hoashi, T. Furukawa, X. Xu, Y.

- Takemoto, *J. Am. Chem. Soc.* **2005**, *127*, 119; c) H. Miyabe, S. Tuchida, M. Yamauchi, Y. Takemoto, *Synthesis* **2006**, 3295.
- [11] a) J. Ji, D. M. Barnes, J. Zhang, S. A. King, S. J. Wittenberger, H. E. Morton, J. Am. Chem. Soc. 1999, 121, 10215; b) H. Li, Y. Wang, L. Tang, L. Deng, J. Am. Chem. Soc. 2004, 126, 9906; c) M. Watanabe, A. Ikagawa, H. Wang, K. Murata, T. Ikariya, J. Am. Chem. Soc. 2004, 126, 11148; d) D. A. Evans, D. Seidel, J. Am. Chem. Soc. 2005, 127, 9958; e) M. Terada, H. Ube, Y. Yaguchi, J. Am. Chem. Soc. 2006, 128, 1454.
- [12] a) Y. Hoashi, T. Yabuta, Y. Takemoto, Tetrahedron Lett. 2004, 45, 9185; b) Y. Hoashi, T. Yabuta, P. Yuan, H. Miyabe, Y. Takemoto, Tetrahedron 2006, 62, 365.
- [13] a) K. Itoh, S. Kanemasa, J. Am. Chem. Soc. 2002, 124, 13394; b) M. S. Taylor,
 E. N. Jacobsen, J. Am. Chem. Soc. 2003, 125, 11204; c) D. A. Evans, R. J. Thomson, F. Franco, J. Am. Chem. Soc. 2005, 127, 10816
- [14] a) Y. Hoashi, T. Okino, Y. Takemoto, Angew. Chem., Int. Ed. 2005, 44, 4032; b) T. Inokuma, Y. Hoashi, Y. Takemoto, J. Am. Chem. Soc. 2006, 128, 9413.
- [15] a) K. Yamada, S. J. Harwood, H. Gröger, M. Shibasaki, Angew. Chem., Int. Ed. 1999, 38, 3504; b) K. R. Knudsen, T. Risgaard, N. Nishiwaki, K. V. Gothelf, K. A. Jørgensen, J. Am. Chem. Soc. 2001, 123, 5843; c) F. Fini, V. Sgarzani, D. Pettersen, R. P. Herrera, L. Bernardi, A. Ricci, Angew. Chem., Int. Ed. 2005, 44, 7975.
- [16] a) T. Okino, S. Nakamura, T. Furukawa, Y. Takemoto, *Org. Lett.* **2004**, *6*, 625; b) X. Xu, T. Furukawa, T. Okino, H. Miyabe, Y. Takemoto, *Chem. Eur. J.* **2006**, *12*, 466.
 - For a review of catalytic asymmetric direct Mannich reactions, See: A. Córdova, Acc. Chem. Res. 2004, 37, 102. Some recent examples of direct asymmetric Mannich reactions, see: a) A. Ting, S. Lou, S. E. Schaus, Org. Lett. 2006, 8, 2003; b) S. Lou, B. M. Taoka, A. Ting, S. E. Schaus, J. Am. Chem. Soc. 2005, 127, 11256; c) Y. Hamashima, N. Sasamoto, D. Hotta, H. Somei, N. Umebayashi, M. Sodeoka, Angew. Chem., Int. Ed. 2005, 44, 1525; d) D. Uraguchi, M. Terada, J. Am. Chem. Soc. 2004, 126, 5356; e) S. Matsunaga, T. Yoshida, H. Morimoto, N. Kumagai, M. Shibasaki, J. Am. Chem. Soc. 2004, 126, 8777; f) W. Zhuang, S. Saaby, K. A. Jørgensen, Angew. Chem., Int. Ed. 2004, 43, 4476; g) A. J. A. Cobb, D. M. Shaw, S. V. Ley, Synlett 2004, 558; h) A. Córdova, Chem. Eur. J. 2004, 10, 1987.
- [18] a) J. Song, Y. Wang, L. Deng, J. Am. Chem. Soc. 2006, 128, 6048; b) A. L. Tillman, J. Ye, D. J. Dixon, Chem. Commun. 2006, 1191.
- [19] The manuscript is submitted.
- [20] a) M. Marigo, K. Juhl, K. A. Jørgensen, Angew. Chem., Int. Ed. 2003, 42, 1367; b) S. Saaby, M. Bella, K. A. Jørgensen, J. Am.

- *Chem. Soc.* **2004**, *126*, 8120; c) X. Liu, H. Li, L. Deng, *Org. Lett.* **2005**, *7*, 167.
- [21] a) P. M. Pihko, A. Pohjakallio, Synlett
 2004, 2115; b) J. T. Suri, D. D. Steiner, C.
 F. Barbas, III, Org. Lett. 2005, 7, 3885.
- [22] X. Xu, T. Yabuta, P. Yuan, Y. Takemoto, Synlett 2006, 137.